AIR-OPERATED DOUBLE DIAPHRAGM PUMPS





Suction / delivery connections	1"1/4 fBSPP (*)
Air fitting	1/2" f BSPP
Max flow rate*	220 l/min
Max supply air pressure	8 bar
Max head*	80 m
Max negative suction head - dry running**	4 m
Max negative suction head - pump primed	9,5 m
Max diameter suspended solids	5 mm
Noise level	75 dB
Volume per stroke	340 cc



* The curves and performances refer to pumps with immersed suction and open delivery outlet with water at 20 °C and vary according to the composition materials.

** Value depends on pump configuration.



Product designed and constructed in Italy

PATENTED stall-prevention pneumatic circuit

Operates with NON-lubricated air

SELF-PRIMING

Supports dry running

ATEX certification for ZONE 1 - ZONE 2

IECEx certification

Adjustable operating speed

Versatile

Suitable for pumping fluids with high viscosity and for demanding applications

Usable with fluids containing suspended solids

Option of suspended installation

Manifolds available with stainless steel reinforcement rings for PP - PP + CF - PVDF pumps

Suitable for continuous use

AIR-OPERATED DOUBLE DIAPHRAGM PUMPS





Boxer 150

Specifications and types



ATEX Zona 1 (CONDUCT): II2GExhIIBT4Gb - II2DExhIIIBT135°CDbX ATEX Zona 2 (STANDARD): II3GExhIIBT4Gc - II3DExhIIIBT135°CDcX - IM2ExhIMbX * IECEx: ExhIIBT4Gb - ExhIIBT135°CDb

* The string relating to mining applications is not applicable to aluminium BOXER range pumps





Maximum Dimensions	
Height	386 mm
Width	399 mm
Depth	220 mm



Construction materials (body and manifolds) and net weight				
Polypropylene (with glass filler)	12 Kg			
	Temp. 3°C min.			
	65°C max			
Conductive polypropylene (with carbon filler)	12 Kg			
	Temp. 3°C min.			
	65°C max			



PVDF

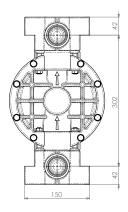
Boxer 15

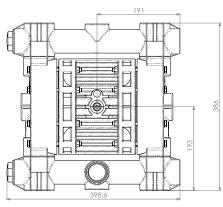


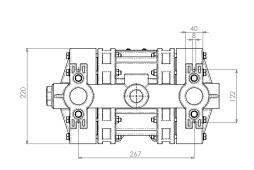
Maximum Dimensions	
Height	386 mm
Width	399 mm
Depth	220 mm



Construction materials (body and manifolds) and net weight				
PVDF (with carbon filler)	14 Kg			
	Temp. 3°C min.			
	95°C max			







AIR-OPERATED DOUBLE DIAPHRAGM PUMPS





Specifications and types



ATEX Zona 1 (CONDUCT): II2GExhIIBT4Gb - II2DExhIIIBT135°CDbX ATEX Zona 2 (STANDARD): II3GExhIIBT4Gc - II3DExhIIIBT135°CDcX - IM2ExhIMbX* IECEx: ExhIIBT4Gb - ExhIIBT135°CDb

* The string relating to mining applications is not applicable to aluminium BOXER range pumps



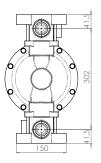


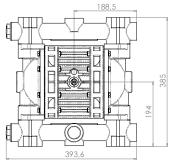


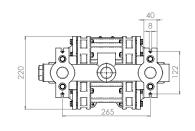
Maximum Dimensions	
Height	385 mm
Width	394 mm
Depth	220 mm



Construction materials (body and manifolds) and net weight				
ALU	15 Kg			
	Temp. 3°C min.			
	95°C may			









AISI 316

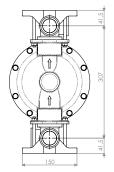
Boxer 150

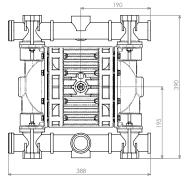


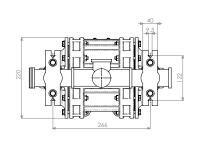
Maximum Dimensions	
Height	390 mm
Width	388 mm
Depth	220 mm



Construction materials (body and manifolds) and net weight			
AISI 316	23 Kg		
	Temp. 3°C min.		
	95°C max		







AIR-OPERATED DOUBLE DIAPHRAGM PUMPS



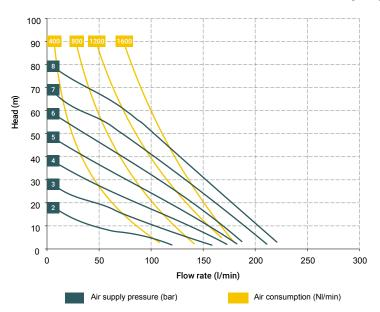


Specifications and types



ATEX Zona 1 (CONDUCT): II2GExhIIBT4Gb - II2DExhIIIBT135°CDbX ATEX Zona 2 (STANDARD): II3GExhIIBT4Gc - II3DExhIIIBT135°CDcX - IM2ExhIMbX* IECEx: ExhIIBT4Gb - ExhIIBT135°CDb

* The string relating to mining applications is not applicable to aluminium BOXER range pumps



* The curves and performances refer to pumps with immersed suction and open delivery outlet with water at 20 $^{\circ}\text{C}$ and vary according to the composition materials.

Accessories:
• Equaflux 200

(For damper materials, please refer to the technical data sheet)
• Truck model 01

- Foot valve
 Air regulation kit W3000-10-G
 Batch controller
- Stroke counter
- Flange kit (DIN flanges ANSI on request)

BOXER 150 (PP):

A1 - A2 - A3 - A4 - A5 - A6 M1 - M2 - M3 - M4 - M5 - M6

BOXER 150 (PVDF):

A1 - A2 - A3 - A4 - A5 - A6 M1 - M2 - M3 - M4 - M5 - M6

BOXER 150 (ALU):

A1 - A2 - A3 - A4 - A5 - A6 M1 - M2 - M3 - M4 - M5 - M6

Standard fittings:

Suction:

Α1

Delivery:



Distributor material T30 ((compressed air circuit)

• POM

Core material:

- Polypropylene (with glass filler)
- Conductive polypropylene (with carbon filler)
- Aluminium
- AISI 316

Diaphragm materials:

- PTFE
- HYTREL®
- SANTOPRENE
- NBR
- EPDM

Ball materials:

- Polypropylene (with glass filler)
- Conductive polypropylene (with carbon filler)
- PVDF
- Aluminium
- AISI 316 L

0-ring materials:

- PTFE
- AISI 316 L
- EPDM
- NBR

O-ring materials:

- EPDM
- NBR
- VITON®
- PTFE

Packaging:

cardboard box - 29 x 48 x 47 cm - weight 2 kg

(the weight refers only to the packaging without the pump inside)

Any colour variations in our polypropylene and PVDF products are due to the special blends of the raw materials used. The use of high levels of glass and long-fiber carbon filler result in a unique colour that does not in any way affect the quality of the product; on the contrary, it points to the high level of content used to ensure outstanding performance.

BOXER 150 (INOX):

Δ1 - Δ2 - Δ3

M1 - M2 - M3

Standard fittings:

Suction:

Δ1

Delivery:

M1



AIR-OPERATED DOUBLE DIAPHRAGM PUMPS





Specifications and types



ATEX Zona 1 (CONDUCT): II2GExhIIBT4Gb - II2DExhIIIBT135°CDbX ATEX Zona 2 (STANDARD): II3GExhIIBT4Gc - II3DExhIIIBT135°CDcX - IM2ExhIMbX* IECEx: ExhIIBT4Gb - ExhIIBT135°CDb

* The string relating to mining applications is not applicable to aluminium BOXER range pumps

BOXER PUMPS CODES ENCODING

ex. IB150-P-HTTPV--

Internal distributor, Boxer 150, body PP, air-side diaph. Hytrel®, product-side diaph. PTFE, AISI 316 L balls, PP ball seats, EPDM 0-Ring.

IB150-	P	Н	T	T	Р	٧	-	-
PUMP MODEL	PUMP BODY	AIR-SIDE DIAPHRAGM	FLUID-SIDE DIAPHRAGM	BALLS	BALL SEATS	0-RING	MANIFOLD	VERSION
IB07 - Boxer 07 IB15 - Boxer 15 IMICR - Microboxer IB35 - Boxer 35 IB50 - Boxer 50 IMIN - Miniboxer IB81 - Boxer 81 IB90 - Boxer 90 IB100 - Boxer 100 IB150 - Boxer 150 IB251 - Boxer 251 IB252 - Boxer 252 IB502 - Boxer 502 IB503 - Boxer 503	P - PP PC - PP+CF FC - PVDF+CF A - AISI 316 (L) AL - ALU	N - NBR D - EPDM H - Hytrel® M - Santoprene®	T - PTFE	T - PTFE A - AISI 316 L D - EPDM N - NBR	P - Polypropylene F - PVDF A - AISI 316 L I - PE-UHMW R - PPS L - Aluminium	D - EPDM V - Viton® N - NBR T - PTFE	X* 3* Y* W* K*	C* Z*

Example table, for the table with the complete codes please contact the Debem sales department.

- *X = split manifold
- *3 = 3rd hole on the manifold
- *Y = manifold with NPT fitting
- *W = clamp manifold
- *K = manifold with reinforcement rings

(all on request only)

C = CONDUCT version for ATEX ZONE 1

Z = Version for IECEx Standard



MAIN APPLICATION SECTORS





























